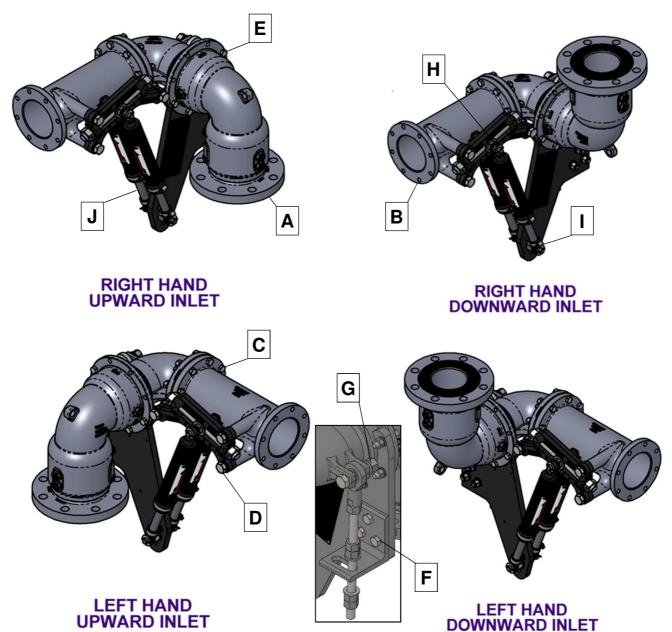
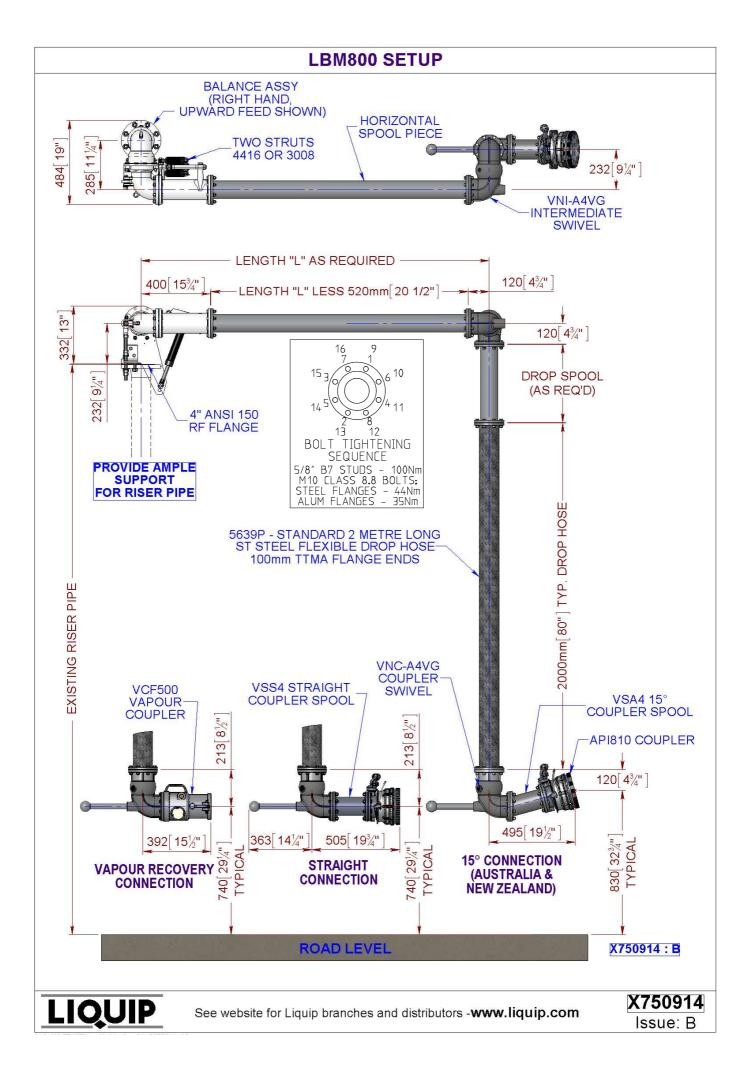
LBM800 Liquip Balance Mechanism QUICK-FIT Installation Instructions **P59118**

Assemble balance mechanism to have the desired orientation as shown below



	·		<u> </u>
Α	4" ANSI 150 flange inlet. Use B7 studs	В	4" TTMA outlet. Use PC8.8 bolts &
	& 2H nuts torqued to 100Nm		nuts torqued to 44Nm
С	Outlet spool (4" TTMA). Use PC8.8	D	Adjuster assembly. Orient as shown
	bolts & nuts torqued to 44Nm		& torque to 190Nm
E	Drop leg bracket, orient and mount	F	Up/down stop bracket. Torque 30Nm
	as shown. Torque 44Nm		
G	Up/down limiter bolt. Fit to slot as	Н	Top pivot pin (position in centre of
	shown, torque to 40Nm		adjustment to start)
ı	Bottom pivot pin (position in centre	J	Struts fitted with rod (boot) pointed
	hole for most applications)		downwards as shown

Issue: A



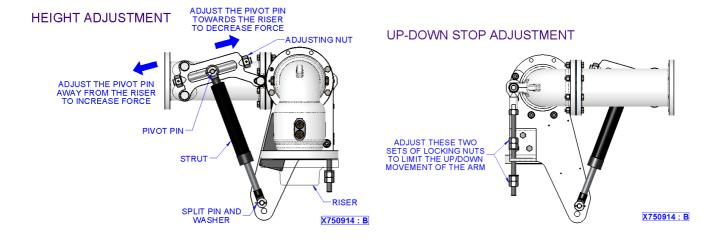
Issue: A

Before Filling With Product, Check:

- All spool pieces and swivels fitted to correct arm.
- Tightness of all flanges bolting.
- All split pins and washers fitted to top and bottom pivot pins.
- All leather boots secure on struts, with boots facing down.
- Struts lower pivots positioned in central hole in bracket (except for special purposes).
- Up/down stops fitted and adjusted.
- API coupler is closed.

After Filling With Product:

- Adjust force by adjusting struts. Take the weight off the arm before moving the adjustment nut.
 Note: During, adjustment, move the coupler up and down to ensure it shows a true position.
- Adjust "down" and "up" stops to prevent loading arm from crashing into nearby objects.
 Note: The Up/Down stop should not be used to support an arm without struts.
- Visually check for product leaks.
- Check ease of rotation and up-down movement.



For additional maintenance details, refer to full LBM800 installation manual 59102

Issue: A

LBM800 - LIQUIP BALANCE MECHANISM

SPARE PARTS FOR LBM800



LBM800-100 COMPLETE SWIVEL ASSEMBLY SIMPLE BOLT-IN REPLACEMENT



LBM800-ABA
ADJUSTER BRACKET ASSEMBLY
WITH MOUNTING BOLTS



LBM800-UDL UP/DOWN LIMITER BOLT WITH MOUNTING FASTENERS



LBM800-VSK
BEARING & SEAL COMPONENTS
FOR VERTICAL AXIS SWIVEL



LBM800-HSK
BEARING & SEAL COMPONENTS
FOR HORIZONTAL AXIS SWIVEL





4416 LIFTOMAT STRUT 2800N (BLACK BOOT)



3008 LIFTOMAT STRUT 5200N (GREEN BOOT)

X750514 : D



LBM800-PPA
PIVOT PIN ASSEMBLY
FOR LOWER STRUT MOUNT



0657DMV 100mm VITON TTMA GASKET BETWEEN SWIVEL & OUTLET

ALTERNATIVE - 4248 KLINGERITE

METERS - VALVES - VENTS - MANHOLES - HOSEREELS - OVERFILL PROTECTION - LOADING ARMS - ELECTRONIC DIPSTICKS



LIQUIP INTERNATIONAL PTY LTD

13 HUME ROAD SMITHFIELD SYDNEY N.S.W. AUSTRALIA 2164
Phone: +61 2 9725-9000 Web; www.liquip.com

X750514

Sheet 4 of 4 Issue: D